

Australian beef exports to Japan Monthly trade summary January 2021

12-months ending January

Volume (tonnes swt)	Chilled		Frozen		Total		
	12-months ending January	Y-O-Y % chg.	12-months ending January	Y-O-Y % chg.	12-months ending January	Y-O-Y % chg.	
Total	113,869	-9	149,663	-8	263,532	-8	
Grainfed	91,099	-1	43,620	-4	134,719	-2	
Grassfed	22,770	-31	106,043	-9	128,813	-14	

Chilled Frozen Total Y-0-Y Y-0-Y Y-O-Y 2021 2021 2021 % % % YTD YTD YTD chg. chg. chg. 6,177 -22 6,365 -39 12,541 -32 5,176 -19 2,214 -29 7,391 -22 -34 -43 -42 1.000 4.150 5.150

Month of January

Chilled			Frozen			Total			
2021 January	M-O-M % chg.	Y-O-Y % chg.	2021 January	M-O-M % chg.	Y-O-Y % chg.	2021 January	M-O-M % chg.	Y-O-Y % chg.	
6,177	-34	- 22	6,365	-52	- 39	12,541	-44	- 32	
5,176	-31	- 19	2,214	-46	- 29	7,391	-37	- 22	
1,000	-44	- 34	4,150	-55	- 43	5,150	-53	- 42	

12-months ending December

Value ('000 A\$ FOB)	Chilled		Frozen		Total		
	12-months ending December	Y-O-Y % chg.	12-months ending December	Y-O-Y % chg.	12-months ending December	Y-O-Y % chg.	
Total	1,303,086	1,303,086 -3		977,399 -2		-3	
Boneless	1,301,589	-3	975,069	-2	2,276,657	-3	
Bone-in	1,497	54	2,330	-28	3,827	-9	
Carcase	-	-100	-	-100	-	-100	

Calendar year-to-December

Calendar year-to-January

Chilled		Frozen		Total			
2020 YTD	Y-O-Y % chg.	2020 YTD	Y-O-Y % chg.	2020 YTD	Y-O-Y % chg.		
1,303,086	-3	977,399	-2	2,280,485	-3		
1,301,589	-3	975,069	-2	2,276,657	-3		
1,497	54	2,330	-28	3,827	-9		
-	-	-	-	-	-		

Month of December

Chilled			Frozen			Total		
2020 December	M-O-M % chg.	Y-O-Y % chg.	2020 December	M-O-M % chg.	Y-O-Y % chg.	2020 December	M-O-M % chg.	Y-O-Y % chg.
115,181	7	2	83,113	5	- 15	198,294	5	- 6
115,153	7	2	83,091	5	- 15	198,243	5	- 6
28	-20	- 56	23	-33	- 95	51	-16	- 91
-	NaN	-	-	NaN	-	-	NaN	-

Source: DAWR, ABS. SWT = Shipped weight. Volume YTD = Calendar year-to-January. Value YTD = Calendar year-to-December. Y-O-Y = Year-on-year. M-O-M = Month-on-month. Grainfed is the prefix for grainfed beef. Grassfed is the prefix for grassfed beef. For further information email globalindustryinsights@mla.com.au.

© Meat & Livestock Australia Limited, 2016. ABN 39 081 678 364. MLA makes no representations as to the accuracy of any information or advice contained in this publication and excludes all liability, whether in contract, tort (including negligence or breach of statutory duty) or otherwise as a result of reliance by any person on such information or advice. All use of MLA publications, reports and information is subject to MLA's Market Report and Information Terms of Use. Please read our terms of use carefully and ensure you are familiar with its content <u>- click here for MLA's terms of use</u>.

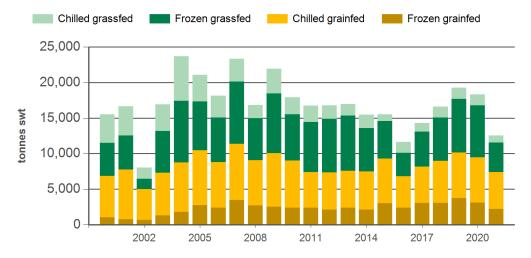
Year-to-January beef exports to Japan - volume

Year-to-December beef exports to Japan - value

MARKET MEAT & LIVESTOCK AUSTRALIA MARKET

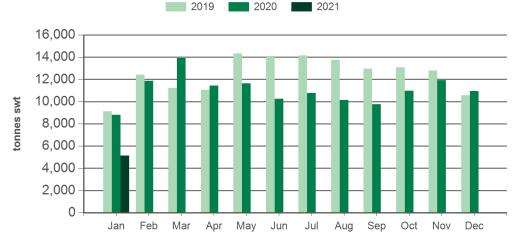


January 2021



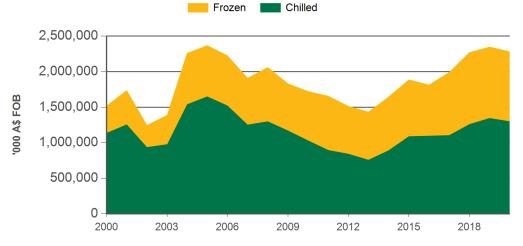
Source: DAWR, Prepared by MLA

Monthly grassfed beef exports to Japan



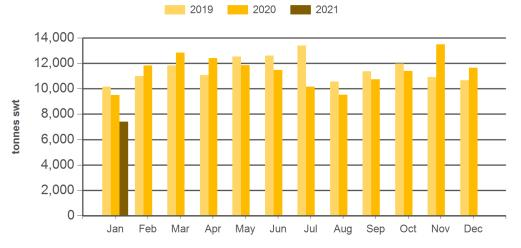
Source: DAWR, Prepared by MLA

Year-to-January grassfed beef exports to Japan



Source: ABS, Prepared by MLA

Monthly grainfed beef exports to Japan



Source: DAWR, Prepared by MLA

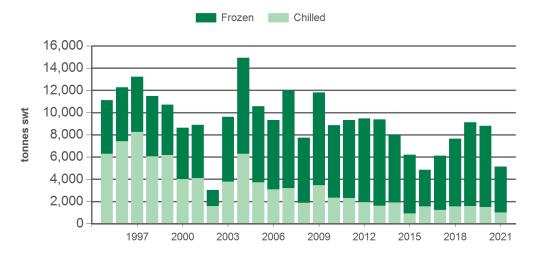
Year-to-January grainfed beef exports to Japan

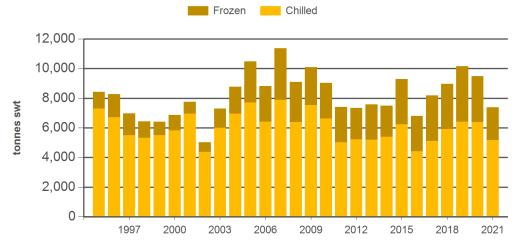


Australian beef exports to Japan

Monthly trade summary January 2021

INFORMATION





Source: DAWR, Prepared by MLA

Source: DAWR, Prepared by MLA

Volume (tonnes swt)	2006	2007	2008	2009	2010	2011	2012	2013	2014	2015	2016	2017	2018	2019	2020	2021 YTD	Y-O-Y % chg.
Total	405,796	377,866	364,304	356,569	356,213	342,188	308,540	288,796	293,780	285,224	264,325	292,364	315,891	287,497	269,303	12,541	-32
Grainfed	190,115	171,452	149,184	155,189	154,363	141,457	124,101	116,383	130,646	139,685	129,005	142,057	153,225	138,042	136,824	7,391	-22
Grassfed	215,681	206,413	215,120	201,380	201,850	200,731	184,439	172,412	163,133	145,540	135,320	150,308	162,666	149,454	132,480	5,150	-42

Historical beef exports - Calendar year totals

Source: DAWR. SWT = Shipped weight. YTD = Calendar year-to-January. Y-O-Y = Year-on-year.For further information email globalindustryinsights@mla.com.au.

© Meat & Livestock Australia Limited, 2016. ABN 39 081 678 364. MLA makes no representations as to the accuracy of any information or advice contained in this publication and excludes all liability, whether in contract, tort (including negligence or breach of statutory duty) or otherwise as a result of reliance by any person on such information or advice. All use of MLA publications, reports and information is subject to MLA's Market Report and Information Terms of Use. Please read our terms of use carefully and ensure you are familiar with its content - click here for MLA's terms of use.