

## **Australian beef exports to Japan** Monthly trade summary

# July 2021

## 12-months ending July

	Chilled		Frozen		Total		
Volume (tonnes swt)	12-months Y-O-Y ending July chg.		12-months ending July	Y-O-Y % chg.	12-months ending July	Y-O-Y % chg.	
Total	105,480	-13	141,140	-10	246,620	-11	
Grainfed	85,717	-7	43,169	-1	128,886	-5	
Grassfed	19,763	-32	97,971	-13	117,734	-17	

### Calendar year-to-July

Chilled		Frozen		Total		
2021 YTD	Y-O-Y % chg.	2021 YTD	Y-O-Y % chg.	2021 YTD	Y-O-Y % chg.	
58,743	-15	77,347	-14	136,090	-14	
47,685	-12	24,424	-5	72,108	-10	
11,058	-24	52,924	-18	63,982	-19	

#### Month of July

Chilled			Frozen			Total		
2021 July	M-O-M % chg.	Y-O-Y % chg.	2021 July	M-O-M % chg.	Y-O-Y % chg.	2021 July	M-O-M % chg.	Y-O-Y % chg.
8,939	11	3	15,260	18	25	24,199	15	16
7,431	14	4	5,055	10	66	12,487	13	23
1,508	-1	- 4	10,205	22	11	11,713	18	9

## 12-months ending June

	Chilled		Frozen		Total		
Value ('000 A\$ FOB)	12-months Y-O-Y ending June chg.		12-months ending June	Y-O-Y % chg.	12-months ending June	Y-O-Y % chg.	
Total	1,179,792	-14	819,754	-22	1,999,546	-17	
Boneless	1,179,411	-14	818,756	-22	1,998,167	-17	
Bone-in	381	-79	998	-73	1,379	-75	
Carcase	-	-100	-		-	-100	

### Calendar year-to-June

Chilled		Frozen		Total		
2021 YTD	Y-O-Y % chg.	2021 YTD	Y-O-Y % chg.	2021 YTD	Y-O-Y % chg.	
533,389	-19	347,540	-31	880,929	-24	
533,143	-19	347,298	-31	880,441	-24	
246	-82	241	-85	487	-83	
-	-	-	-	-	-	

#### Month of June

Chilled			Frozen			Total			
2021 June	M-O-M % chg.	Y-O-Y % chg.	2021 June	M-O-M % chg.	Y-O-Y % chg.	2021 June	M-O-M % chg.	Y-O-Y % chg.	
98,223	-7	2	75,252	7	6	173,475	-2	3	
98,205	-7	2	75,225	7	6	173,430	-1	3	
18	21	357	27	-78	Infinit	45	-67	1,033	
-	-	-	-	-	-	-	-	-	

Source: DAWR, ABS. SWT = Shipped weight. Volume YTD = Calendar year-to-July. Value YTD = Calendar year-to-June. Y-O-Y = Year-on-year. M-O-M = Month-on-month. Grainfed is the prefix for grainfed beef. Grassfed is the prefix for grassfed beef. For further information email globalindustryinsights@mla.com.au.

© Meat & Livestock Australia Limited, 2016. ABN 39 081 678 364. MLA makes no representations as to the accuracy of any information or advice contained in this publication and excludes all liability, whether in contract, tort (including negligence or breach of statutory duty) or otherwise as a result of reliance by any person on such information or advice. All use of MLA publications, reports and information is subject to MLA's Market Report and Information Terms of Use. Please read our terms of use carefully and ensure you are familiar with its content - click here for MLA's terms of use.

Year-to-July beef exports to Japan - volume

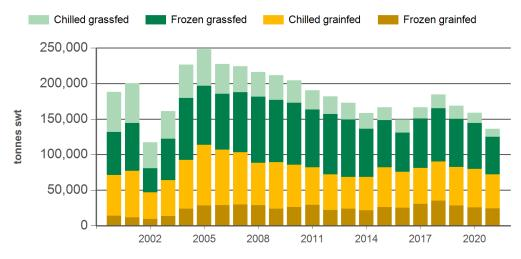
Year-to-June beef exports to Japan - value

Prepared by MLA on: 11/08/2021 1:46:28 PM Page 1 of 3



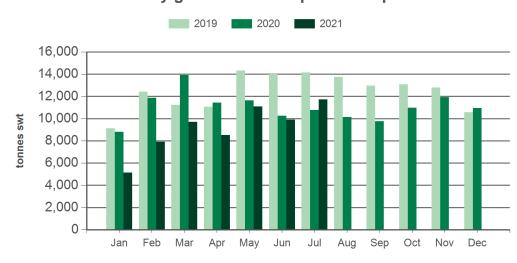
## **Australian beef exports to Japan**

## Monthly trade summary July 2021



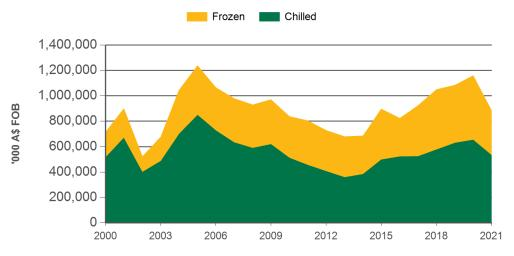
Source: DAWR, Prepared by MLA

### Monthly grassfed beef exports to Japan



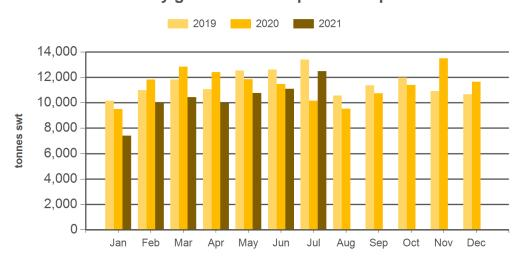
Source: DAWR, Prepared by MLA

Year-to-July grassfed beef exports to Japan



Source: ABS, Prepared by MLA

### Monthly grainfed beef exports to Japan



Source: DAWR, Prepared by MLA

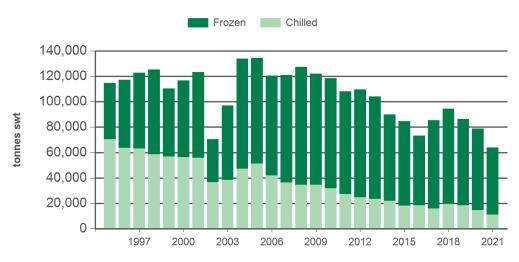
Year-to-July grainfed beef exports to Japan

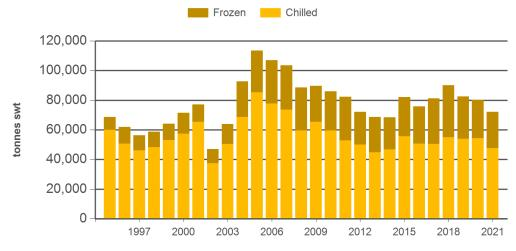
Prepared by MLA on: 11/08/2021 1:46:28 PM Page 2 of 3



## **Australian beef exports to Japan**

## Monthly trade summary July 2021





Source: DAWR, Prepared by MLA

Source: DAWR, Prepared by MLA

## **Historical beef exports - Calendar year totals**

Volume (tonnes swt)	2006	2007	2008	2009	2010	2011	2012	2013	2014	2015	2016	2017	2018	2019	2020
Total	405,796	377,866	364,304	356,569	356,213	342,188	308,540	288,796	293,780	285,224	264,325	292,364	315,891	287,497	269,303
Grainfed	190,115	171,452	149,184	155,189	154,363	141,457	124,101	116,383	130,646	139,685	129,005	142,057	153,225	138,042	136,824
Grassfed	215,681	206,413	215,120	201,380	201,850	200,731	184,439	172,412	163,133	145,540	135,320	150,308	162,666	149,454	132,480

2021 YTD	Y-O-Y % chg.
136,090	-14
72,108	-10
63,982	-19

Source: DAWR. SWT = Shipped weight. YTD = Calendar year-to-July. Y-O-Y = Year-on-year. For further information email globalindustryinsights@mla.com.au.

© Meat & Livestock Australia Limited, 2016. ABN 39 081 678 364. MLA makes no representations as to the accuracy of any information or advice contained in this publication and excludes all liability, whether in contract, tort (including negligence or breach of statutory duty) or otherwise as a result of reliance by any person on such information or advice. All use of MLA publications, reports and information is subject to MLA's Market Report and Information Terms of Use. Please read our terms of use carefully and ensure you are familiar with its content - click here for MLA's terms of use.

Prepared by MLA on: 11/08/2021 1:46:28 PM Page 3 of 3