

Australian beef exports to Japan

Monthly trade summary October 2021

12-months ending October

	Chilled		Frozen		Total		
Volume (tonnes swt)	12-months Y-O-Y ending Cottober chg.		12-months ending % Cotober chg.		12-months ending October	Y-O-Y % chg.	
Total	101,892	-11	142,867	-6	244,758	-8	
Grainfed	83,976	-8	44,403	5	128,379	-4	
Grassfed	17,915	-25	98,464	-10	116,379	-12	

Calendar year-to-October

Chilled		Frozen		Total		
2021 YTD	Y-O-Y % chg.	2021 YTD	Y-O-Y % chg.	2021 YTD	Y-O-Y % chg.	
81,982	-14	114,779	-9	196,761	-11	
67,817	-11	35,439	-	103,256	-8	
14,165	-27	79,340	-12	93,505	-15	

Month of October

Chilled			Frozen			Total			
2021 October	M-O-M % chg.	Y-O-Y % chg.	2021 October	M-O-M % chg.	Y-O-Y % chg.	2021 October	M-O-M % chg.	Y-O-Y % chg.	
7,715	2	- 20	11,054	-21	- 13	18,769	-12	- 16	
6,733	4	- 14	3,290	-19	- 6	10,022	-5	- 12	
983	-6	- 44	7,764	-21	- 16	8,747	-20	- 20	

12-months ending September

	Chilled		Frozen		Total		
Value ('000 A\$ FOB)	12-months Y-O-Y ending % chg.		12-months ending September	Y-O-Y % chg.	12-months ending September	Y-O-Y % chg.	
Total	1,138,993	-13	875,606	-13	2,014,599	-13	
Boneless	1,138,333	-13	874,721	-13	2,013,054	-13	
Bone-in	660	-60	885	-72	1,545	-68	
Carcase	-		-		-		

Calendar year-to-September

Chilled		Frozen		Total	
2021 YTD	Y-O-Y % chg.	2021 YTD	Y-O-Y % chg.	2021 YTD	Y-O-Y % chg.
814,128	-17	635,675	-14	1,449,803	-15
813,553	-17	635,255	-14	1,448,808	-15
575	-59	420	-77	995	-70
-	-	-	-	-	-

Month of September

Chilled			Frozen			Total			
2021 September	M-O-M % chg.	Y-O-Y % chg.	2021 September	M-O-M % chg.	Y-O-Y % chg.	2021 September	M-O-M % chg.	Y-O-Y % chg.	
87,339	-17	- 35	101,565	-1	24	188,904	-9	- 13	
87,209	-17	- 35	101,460	-1 24		188,669	-9	- 13	
130	310	689	106	24	- 58	235	101	- 12	
-	-	-	-	-	-	-	-	-	

Source: DAWR, ABS. SWT = Shipped weight. Volume YTD = Calendar year-to-October. Value YTD = Calendar year-to-September. Y-O-Y = Year-on-year. M-O-M = Month-on-month. Grainfed is the prefix for grainfed beef. Grassfed is the prefix for grassfed beef. For further information email globalindustryinsights@mla.com.au.

© Meat & Livestock Australia Limited, 2016. ABN 39 081 678 364. MLA makes no representations as to the accuracy of any information or advice contained in this publication and excludes all liability, whether in contract, tort (including negligence or breach of statutory duty) or otherwise as a result of reliance by any person on such information or advice. All use of MLA publications, reports and information is subject to MLA's Market Report and Information Terms of Use. Please read our terms of use carefully and ensure you are familiar with its content - click here for MLA's terms of use.

Year-to-October beef exports to Japan - volume

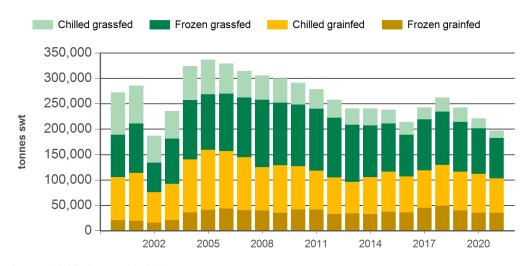
Year-to-September beef exports to Japan - value

Prepared by MLA on: 19/11/2021 12:14:06 PM Page 1 of 3



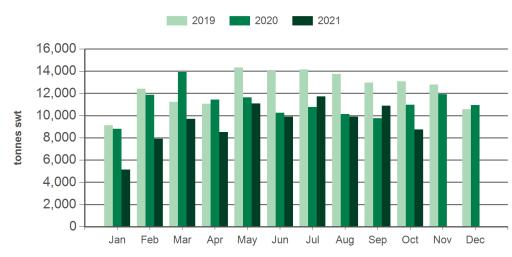
Australian beef exports to Japan

Monthly trade summary October 2021



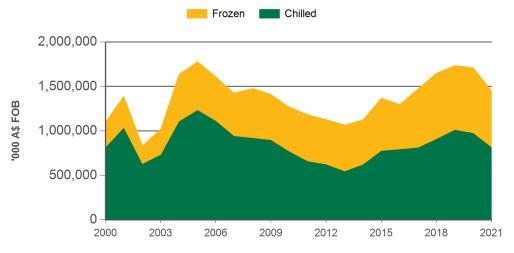
Source: DAWR, Prepared by MLA

Monthly grassfed beef exports to Japan



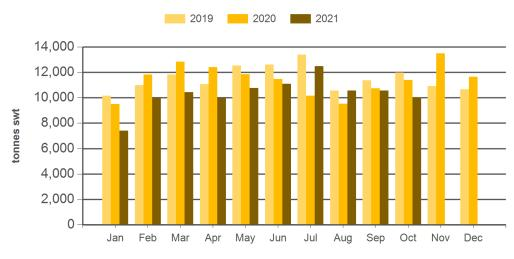
Source: DAWR, Prepared by MLA

Year-to-October grassfed beef exports to Japan



Source: ABS, Prepared by MLA

Monthly grainfed beef exports to Japan



Source: DAWR, Prepared by MLA

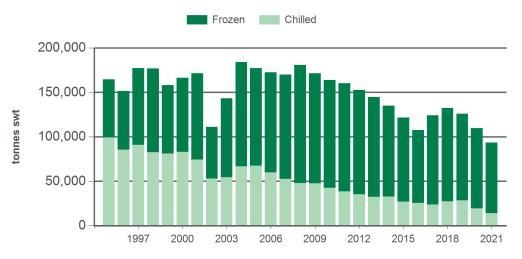
Year-to-October grainfed beef exports to Japan

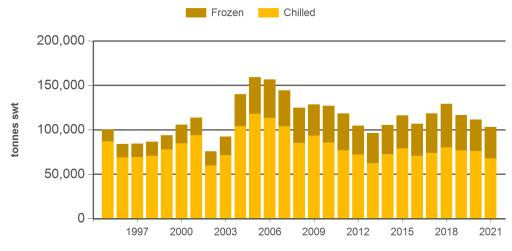
Prepared by MLA on: 19/11/2021 12:14:06 PM Page 2 of 3



Australian beef exports to Japan

Monthly trade summary October 2021





Source: DAWR, Prepared by MLA

Source: DAWR, Prepared by MLA

Historical beef exports - Calendar year totals

Volume (tonnes swt)	2006	2007	2008	2009	2010	2011	2012	2013	2014	2015	2016	2017	2018	2019	2020
Total	405,796	377,866	364,304	356,569	356,213	342,188	308,540	288,796	293,780	285,224	264,325	292,364	315,891	287,497	269,303
Grainfed	190,115	171,452	149,184	155,189	154,363	141,457	124,101	116,383	130,646	139,685	129,005	142,057	153,225	138,042	136,824
Grassfed	215,681	206,413	215,120	201,380	201,850	200,731	184,439	172,412	163,133	145,540	135,320	150,308	162,666	149,454	132,480

2021 YTD	Y-O-Y % chg.
196,761	-11
103,256	-8
93,505	-15

Source: DAWR. SWT = Shipped weight. YTD = Calendar year-to-October. Y-O-Y = Year-on-year. For further information email globalindustryinsights@mla.com.au.

© Meat & Livestock Australia Limited, 2016. ABN 39 081 678 364. MLA makes no representations as to the accuracy of any information or advice contained in this publication and excludes all liability, whether in contract, tort (including negligence or breach of statutory duty) or otherwise as a result of reliance by any person on such information or advice. All use of MLA publications, reports and information is subject to MLA's Market Report and Information Terms of Use. Please read our terms of use carefully and ensure you are familiar with its content - click here for MLA's terms of use.

Prepared by MLA on: 19/11/2021 12:14:06 PM Page 3 of 3