

Australian beef exports to Japan Monthly trade summary

-Y

February 2022

12-months ending February

Volume (tonnes swt)	Chilled		Frozen		Total		
	12-months Y-O-Y 12-months ending % ending February chg. February		Y-O-Y % chg.	12-months ending February	Y-O-Y % chg.		
Total	93,884	-16	135,962	-7	229,846	-11	
Grainfed	78,188	-13	44,584	3	122,772	-8	
Grassfed	15,696	-27	91,378	-11	107,074	-14	

Calendar year-to-February

Chilled		Frozen		Total	
2022 YTD	Y-O-Y % chg.	2022 YTD	Y-O-Y % chg.	2022 YTD	Y-O-Y % chg.
10,995	-22	15,451	-6	26,446	-13
9,256	-20	6,846	17	16,102	-7
1,739	-32	8,605	-18	10,344	-21

Month of February

Chilled			Frozen			Total			
2022 February	M-O-M % chg.	Y-O-Y % chg.	2022 February	M-O-M % chg.	Y-O-Y % chg.	2022 February	M-O-M % chg.	Y-O-Y % chg.	
6,225	31	- 21	10,006	84	-	16,232	59	- 9	
5,270	32	- 17	4,354	75	20	9,624	49	- 3	
955	22	- 38	5,652	91	- 11	6,608	77	- 16	

12-months ending January

	Chilled		Frozen		Total			
Value ('000 A\$ FOB)	12-months ending January	Y-O-Y % chg.	12-months ending January	Y-O-Y % chg.	12-months ending January	Y-O-Y % chg.		Y-O-Y % chg.
Total	845,072	-35	672,904	-29	1,517,976	-32		-
Boneless	844,721	-35	672,568	-29	1,517,289	-32		-
Bone-in	351	-78	336	-85	687	-82		-
Carcase	-		-		-			-

Calendar year-to-January

Y-O-Y % chg.	Y-O-Y % chg.
-	-
-	-
-	-
-	-

Month of January

Chilled			Frozen			Total			
2022 January	M-O-M % chg.	Y-O-Y % chg.	2022 January	M-O-M % chg.	Y-O-Y % chg.	2022 January	M-O-M % chg.	Y-O-Y % chg.	
-	-	- 100	-	-	- 100	-	-	- 100	
-	-	- 100	-	-	- 100	-	-	- 100	
-	-	- 100	-	-	-	-	-	- 100	
-	-	-	-	-	-	-	-	-	

Source: DAWR, ABS. SWT = Shipped weight. Volume YTD = Calendar year-to-February. Value YTD = Calendar year-to-January. Y-O-Y = Year-on-year. M-O-M = Month-on-month. Grainfed is the prefix for grainfed beef. Grassfed is the prefix for grassfed beef. For further information email globalindustryinsights@mla.com.au.

© Meat & Livestock Australia Limited, 2016. ABN 39 081 678 364. MLA makes no representations as to the accuracy of any information or advice contained in this publication and excludes all liability, whether in contract, tort (including negligence or breach of statutory duty) or otherwise as a result of reliance by any person on such information or advice. All use of MLA publications, reports and information is subject to MLA's Market Report and Information Terms of Use. Please read our terms of use carefully and ensure you are familiar with its content - click here for MLA's terms of use.

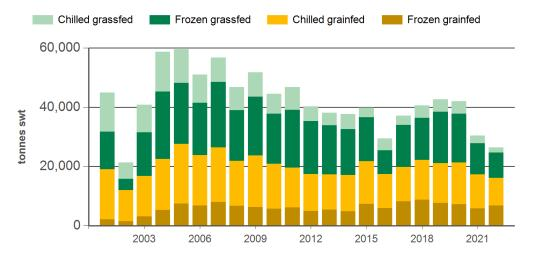
Year-to-February beef exports to Japan - volume

Year-to-January beef exports to Japan - value



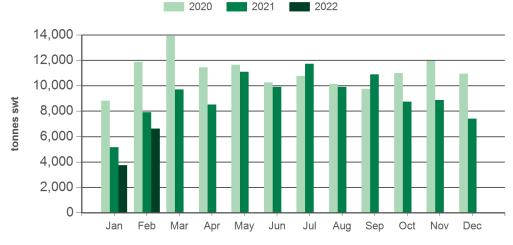
Australian beef exports to Japan Monthly trade summary

DN February 2022



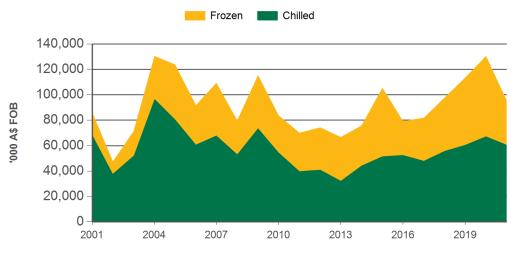
Source: DAWR, Prepared by MLA

Monthly grassfed beef exports to Japan



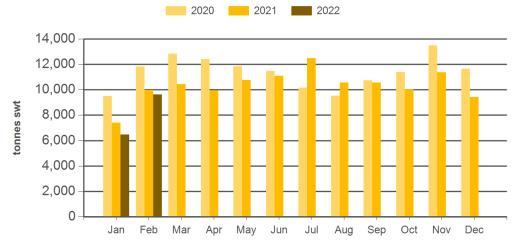
Source: DAWR, Prepared by MLA

Year-to-February grassfed beef exports to Japan



Source: ABS, Prepared by MLA

Monthly grainfed beef exports to Japan



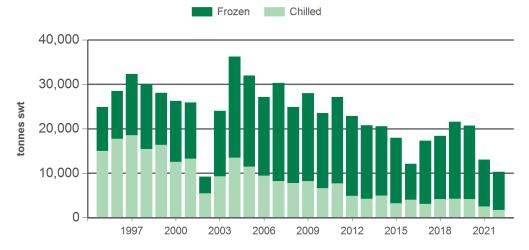
Source: DAWR, Prepared by MLA

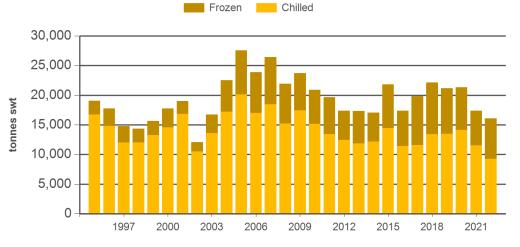
Year-to-February grainfed beef exports to Japan



Australian beef exports to Japan

Monthly trade summary February 2022





Source: DAWR, Prepared by MLA

Source: DAWR, Prepared by MLA

Volume (tonnes swt)	2007	2008	2009	2010	2011	2012	2013	2014	2015	2016	2017	2018	2019	2020	2021	2022 YTD	Y-O-Y % chg.
Total	377,866	364,304	356,569	356,213	342,188	308,540	288,796	293,780	285,224	264,325	292,364	315,891	287,497	269,303	233,820	26,446	-13
Grainfed	171,452	149,184	155,189	154,363	141,457	124,101	116,383	130,646	139,685	129,005	142,057	153,225	138,042	136,824	124,033	16,102	-7
Grassfed	206,413	215,120	201,380	201,850	200,731	184,439	172,412	163,133	145,540	135,320	150,308	162,666	149,454	132,480	109,787	10,344	-21

Historical beef exports - Calendar year totals

Source: DAWR. SWT = Shipped weight. YTD = Calendar year-to-February. Y-O-Y = Year-on-year. For further information email <u>alobalindustryinsights@mla.com.au</u>.

© Meat & Livestock Australia Limited, 2016. ABN 39 081 678 364. MLA makes no representations as to the accuracy of any information or advice contained in this publication and excludes all liability, whether in contract, tort (including negligence or breach of statutory duty) or otherwise as a result of reliance by any person on such information or advice. All use of MLA publications, reports and information is subject to MLA's Market Report and Information Terms of Use. Please read our terms of use carefully and ensure you are familiar with its content <u>- click here for MLA's terms of use</u>.