

Australian beef exports to Japan

Monthly trade summary March 2022

12-months ending March

	Chilled		Frozen		Total		
Volume (tonnes swt)	12-months Y-O-Y ending % chg.		12-months ending March	Y-O-Y % chg.	12-months ending March	Y-O-Y % chg.	
Total	93,402	-15	136,397	-4	229,799	-8	
Grainfed	77,934	-12	46,053	10	123,987	-5	
Grassfed	15,468	-25	90,344	-10	105,813	-12	

Calendar year-to-March

Chilled		Frozen		Total	
2022 YTD	Y-O-Y % chg.	2022 YTD	Y-O-Y % chg.	2022 YTD	Y-O-Y % chg.
20,175	-15	26,354	-2	46,529	-8
16,780	-13	10,977	29	27,757	•
3,395	-23	15,377	-16	18,772	-17

Month of March

Chilled			Frozen			Total		
2022 March	M-O-M % chg.	Y-O-Y % chg.	2022 March	M-O-M % chg.	Y-O-Y % chg.	2022 March	M-O-M % chg.	Y-O-Y % chg.
9,180	47	- 5	10,903	10,903 9		20,083	24	-
7,524	43	- 3	4,131	-5	55	11,655	21	12
1,656	73	- 12	6,772	20	- 13	8,428	28	- 13

12-months ending February

					,		
	Chilled		Frozen		Total		
Value ('000 A\$ FOB)	12-months Y-O-Y ending February chg.		12-months ending February	Y-O-Y % chg.	12-months ending February	Y-O-Y % chg.	
Total	1,145,235	-7	862,143	-5	2,007,378	-6	
Boneless	1,144,577	-7	861,485	-5	2,006,062	-6	
Bone-in	658	-59	658	-55	1,316	-57	
Carcase	-		-		-		

Calendar year-to-February

Chilled		Frozen		Total		
2022 YTD	Y-O-Y % chg.	2022 YTD	Y-O-Y % chg.	2022 YTD	Y-O-Y % chg.	
153,328	20	108,936	36	262,264	26	
153,079	20	108,686	36	261,765	26	
249	60	249	382	499	141	
-	-	-	-	-	-	

Month of February

Chilled			Frozen			Total			
2022 February	M-O-M % chg.	Y-O-Y % chg.	2022 February	M-O-M % chg.	Y-O-Y % chg.	2022 February	M-O-M % chg.	Y-O-Y % chg.	
103,282	106	55	71,856	94	57	175,138	101	56	
103,044	106	55	71,618	93	57	174,662	101	55	
238	2,009	3,034	238	2,009	360	476	2,009	702	
-	-	-	-	-	-	-	-	-	

Source: DAWR, ABS. SWT = Shipped weight. Volume YTD = Calendar year-to-March. Value YTD = Calendar year-to-February. Y-O-Y = Year-on-year. M-O-M = Month-on-month. Grainfed is the prefix for grainfed beef. Grassfed is the prefix for grassfed beef. For further information email globalindustryinsights@mla.com.au.

© Meat & Livestock Australia Limited, 2016. ABN 39 081 678 364. MLA makes no representations as to the accuracy of any information or advice contained in this publication and excludes all liability, whether in contract, tort (including negligence or breach of statutory duty) or otherwise as a result of reliance by any person on such information or advice. All use of MLA publications, reports and information is subject to MLA's Market Report and Information Terms of Use. Please read our terms of use carefully and ensure you are familiar with its content - click here for MLA's terms of use.

Year-to-March beef exports to Japan - volume

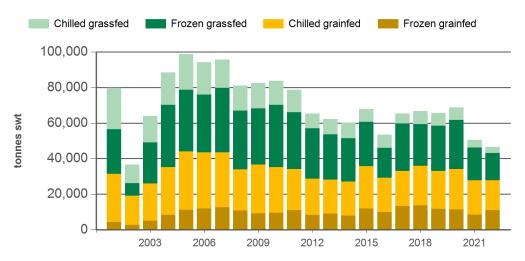
Year-to-February beef exports to Japan - value

Prepared by MLA on: 20/04/2022 1:52:31 PM Page 1 of 3



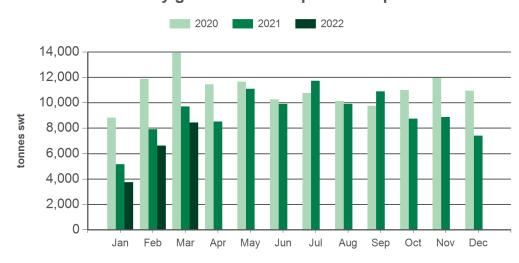
Australian beef exports to Japan

Monthly trade summary March 2022



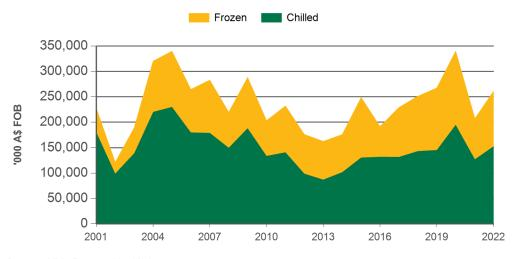
Source: DAWR, Prepared by MLA

Monthly grassfed beef exports to Japan



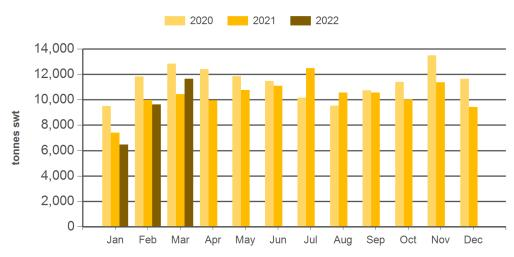
Source: DAWR, Prepared by MLA

Year-to-March grassfed beef exports to Japan



Source: ABS, Prepared by MLA

Monthly grainfed beef exports to Japan



Source: DAWR, Prepared by MLA

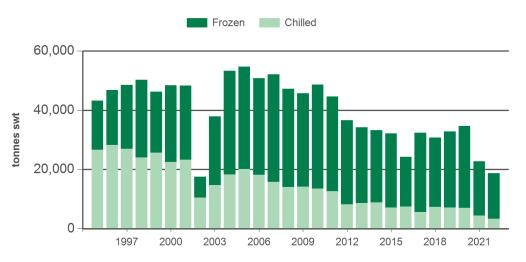
Year-to-March grainfed beef exports to Japan

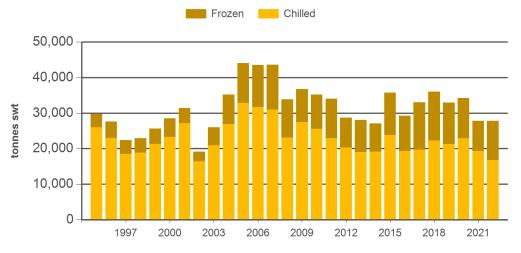
Prepared by MLA on: 20/04/2022 1:52:31 PM Page 2 of 3



Australian beef exports to Japan

Monthly trade summary March 2022





Source: DAWR, Prepared by MLA

Source: DAWR, Prepared by MLA

Historical beef exports - Calendar year totals

Volume (tonnes swt)	2007	2008	2009	2010	2011	2012	2013	2014	2015	2016	2017	2018	2019	2020	2021
Total	377,866	364,304	356,569	356,213	342,188	308,540	288,796	293,780	285,224	264,325	292,364	315,891	287,497	269,303	233,820
Grainfed	171,452	149,184	155,189	154,363	141,457	124,101	116,383	130,646	139,685	129,005	142,057	153,225	138,042	136,824	124,033
Grassfed	206,413	215,120	201,380	201,850	200,731	184,439	172,412	163,133	145,540	135,320	150,308	162,666	149,454	132,480	109,787

2022 YTD	Y-O-Y % chg.
46,529	-8
27,757	0
18,772	-17

Source: DAWR. SWT = Shipped weight. YTD = Calendar year-to-March. Y-O-Y = Year-on-year. For further information email globalindustryinsights@mla.com.au.

© Meat & Livestock Australia Limited, 2016. ABN 39 081 678 364. MLA makes no representations as to the accuracy of any information or advice contained in this publication and excludes all liability, whether in contract, tort (including negligence or breach of statutory duty) or otherwise as a result of reliance by any person on such information or advice. All use of MLA publications, reports and information is subject to MLA's Market Report and Information Terms of Use. Please read our terms of use carefully and ensure you are familiar with its content - click here for MLA's terms of use.

Prepared by MLA on: 20/04/2022 1:52:31 PM Page 3 of 3