

## Australian beef exports to Japan Monthly trade summary April 2022

## 12-months ending April

	Chilled		Frozen		Total		
Volume (tonnes swt)	12-months Y-O-Y ending April chg.		12-months ending April	Y-O-Y % chg.	12-months ending April	Y-O-Y % chg.	
Total	93,402	-13	136,397	-1	229,799	-6	
Grainfed	77,934	-11	46,053	13	123,987	-3	
Grassfed	15,468	-23	90,344	-7	105,813	-10	

## Calendar year-to-April

Chilled		Frozen		Total		
2022 YTD	Y-O-Y % chg.	2022 YTD	Y-O-Y % chg.	2022 YTD	Y-O-Y % chg.	
28,973	-11	36,033	-1	65,005	-6	
23,837	-10	13,884	22	37,721	-	
5,136	-17	22,149	-12	27,284	-13	

### **Month of April**

Chilled			Frozen			Total			
2022 April	M-O-M % chg.	Y-O-Y % chg.	2022 April	M-O-M % chg.	Y-O-Y % chg.	2022 April	M-O-M % chg.	Y-O-Y % chg.	
8,798	-4	0	9,678	-11	0	18,476	-8	-	
7,057	-6	0	2,907	-30	0	9,964	-15	0	
1,741	5	0	6,772	-	0	8,512	1	0	

#### 12-months ending March

	Chilled		Frozen		Total		
Value ('000 A\$ FOB)	12-months Y-O-Y ending March chg.		12-months ending March	Y-O-Y % chg.	12-months ending March	Y-O-Y % chg.	
Total	1,172,330	-2	873,520	•	2,045,850	-1	
Boneless	1,171,652	-2	872,867	•	1,839,794	-11	
Bone-in	678	-41	653	-42	1,266	-44	
Carcase	=		-		-		

## Calendar year-to-March

Chilled		Frozen		Total	
2022 YTD	Y-O-Y % chg.	%   %		2022 YTD	Y-O-Y % chg.
282,192	23	184,862	28	467,054	25
281,898	23	184,593	28	261,765	-30
294	63	269	250	499	94
-	-	-	-	-	-

#### Month of March

Chilled			Frozen			Total			
2022 March	M-O-M % chg.	Y-O-Y % chg.	2022 March	M-O-M % chg.	Y-O-Y % chg.	2022 March	M-O-M % chg.	Y-O-Y % chg.	
128,864	25	27	75,926	6	18	204,790	17	23	
128,819	25	27	75,906	6	18	-	-	- 100	
45	-81	78	20	-92	- 21	-	-	- 100	
-	-	-	-	-	-	-	-	-	

Source: DAWR, ABS. SWT = Shipped weight. Volume YTD = Calendar year-to-April. Value YTD = Calendar year-to-March. Y-O-Y = Year-on-year. M-O-M = Month-on-month. Grainfed is the prefix for grainfed beef. Grassfed is the prefix for grassfed beef. For further information email globalindustryinsights@mla.com.au.

© Meat & Livestock Australia Limited, 2016. ABN 39 081 678 364. MLA makes no representations as to the accuracy of any information or advice contained in this publication and excludes all liability, whether in contract, tort (including negligence or breach of statutory duty) or otherwise as a result of reliance by any person on such information or advice. All use of MLA publications, reports and information is subject to MLA's Market Report and Information Terms of Use. Please read our terms of use carefully and ensure you are familiar with its content - click here for MLA's terms of use.

Year-to-April beef exports to Japan - volume

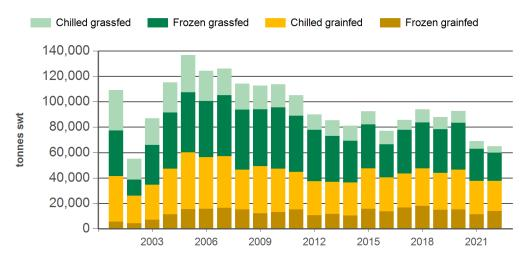
Year-to-March beef exports to Japan - value

Prepared by MLA on: 16/05/2022 11:33:33 AM Page 1 of 3



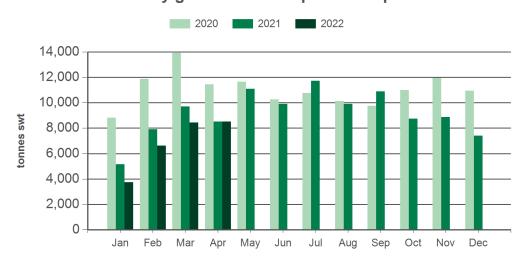
## **Australian beef exports to Japan**

# Monthly trade summary April 2022



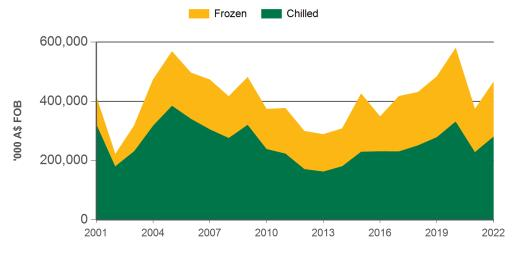
Source: DAWR, Prepared by MLA

## Monthly grassfed beef exports to Japan



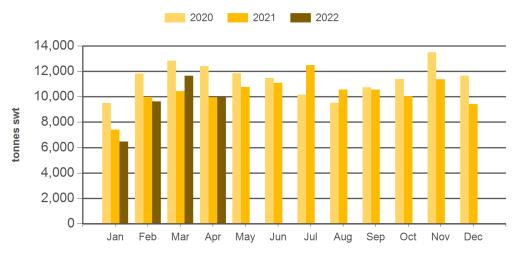
Source: DAWR, Prepared by MLA

Year-to-April grassfed beef exports to Japan



Source: ABS, Prepared by MLA

## Monthly grainfed beef exports to Japan



Source: DAWR, Prepared by MLA

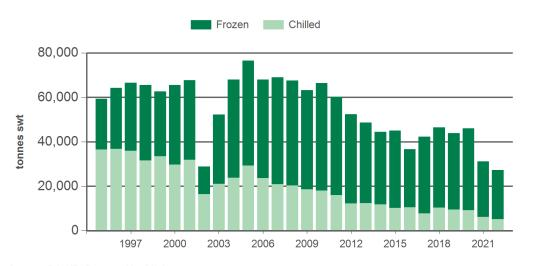
Year-to-April grainfed beef exports to Japan

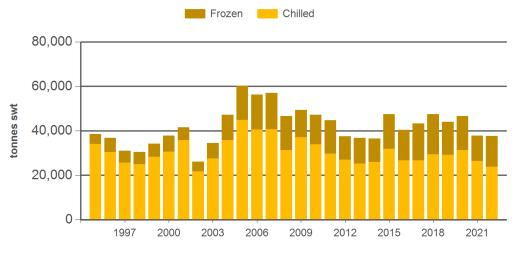
Prepared by MLA on: 16/05/2022 11:33:33 AM Page 2 of 3



## Australian beef exports to Japan Monthly trade summary

Monthly trade summary April 2022





Source: DAWR, Prepared by MLA

Source: DAWR, Prepared by MLA

## **Historical beef exports - Calendar year totals**

Volume (tonnes swt)	2007	2008	2009	2010	2011	2012	2013	2014	2015	2016	2017	2018	2019	2020	2021
Total	377,866	364,304	356,569	356,213	342,188	308,540	288,796	293,780	285,224	264,325	292,364	315,891	287,497	269,303	233,820
Grainfed	171,452	149,184	155,189	154,363	141,457	124,101	116,383	130,646	139,685	129,005	142,057	153,225	138,042	136,824	124,033
Grassfed	206,413	215,120	201,380	201,850	200,731	184,439	172,412	163,133	145,540	135,320	150,308	162,666	149,454	132,480	109,787

2022 YTD	Y-O-Y % chg.
65,005	-6
37,721	0
27,284	-13

Source: DAWR. SWT = Shipped weight. YTD = Calendar year-to-April. Y-O-Y = Year-on-year. For further information email globalindustryinsights@mla.com.au.

© Meat & Livestock Australia Limited, 2016. ABN 39 081 678 364. MLA makes no representations as to the accuracy of any information or advice contained in this publication and excludes all liability, whether in contract, tort (including negligence or breach of statutory duty) or otherwise as a result of reliance by any person on such information or advice. All use of MLA publications, reports and information is subject to MLA's Market Report and Information Terms of Use. Please read our terms of use carefully and ensure you are familiar with its content - click here for MLA's terms of use.

Prepared by MLA on: 16/05/2022 11:33:33 AM Page 3 of 3